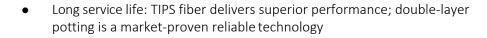
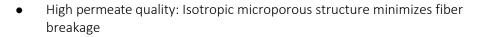


Product Datasheet

Scinor® Submerged Ultrafiltration Module Scinor® SMT600-S40

Product Features





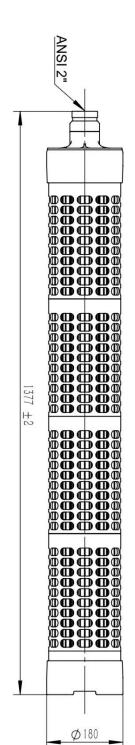
- Long cleaning cycle: pH range is broadened to 1-13, NaClO tolerance up to 5000 mg/L
- Cost-efficient: Open structure design yields high flux and water recovery with low pretreatment requirements. Hydrophilic modification and low-pressure vacuum filtration reduce energy consumption
- Highly integrated: High packing density, over 900 m²/m², significantly shrinks footprint
- Easy installation: Filtrate collection and aeration are integrated in the rack. Suspension installation is easy to assemble and remove

Fiber Specifications

Fiber Material	Polyvinylidene Fluoride (PVDF)
Membrane Technology	TIPS
Membrane Configuration	Hollow Fiber
Nominal Pore Size	0.1 μm
Fiber I.D./O.D.	0.6 mm/1.1 mm

Module Specifications

SMT600-S40
40 m ²
Ф180×1377 mm
ANSI 2" Coupling
PVC
Polyurethane
30 kg/15 kg
28 kg



Issued by: M&S Dept. Category: Standard ref. File no.: TSF-BL(S40)-REV2_04en



Product Datasheet

Scinor® Submerged Ultrafiltration Module Scinor® SMT600-S40

Operational and Application Parameters

Temperature	1~40 °C
Flux	25~70 L/(m²·hr)
Backwash Flux	30~70 L/(m²·hr)
Air Scour Flow	6~12 Nm³/(h·module)
Operating TMP	≤0.04 MPa
Max. TMP	0.09 MPa
Max. Backwash Pressure	0.12 MPa
pH Range (Continuous)	1~11
CIP pH Range	1~13
Max. NaClO	5,000 ppm
Filtered Water Silt Density Index (SDI ₁₅)	≤3.0

Important Information

- Proper start-up is crucial for the normal operation of the product. Users need to calibrate the
 equipment and instrumentations and check raw water quality before commissioning or restarting after
 long-term shutdown to ensure all the parameters have reached the predetermined or required level.
 For further information, please refer to User's Manual.
- The product should not be frozen or exposed to sunlight for long time under any circumstances as it would cause irreversible damage to the product; using anti-freezing solution if necessary to ensure transportation safety in harsh weather conditions. Please find more information on User's Manual.
- Users should follow each step and procedure on User's Manual. Any unauthorized design or improper
 use without written consent of Scinor Membrane shall void the warranty.
- In the case of poor water quality, the commissioning should start at 50% of the designed capacity for at least 0.5 hours.

Beijing Scinor Membrane Technology Co., Ltd.

F/8 Xueyuan International Tower 1 Zhichun Road, Haidian District Beijing, 100083 P.R China Tel: +86 (10) 6975 6503 Fax: +86 (10) 6975 2006 Email: <u>Info@scinormem.com</u> Website: www.scinormem.com The information provided in this bulletin contains merely general descriptions to illustrate product characteristics or parameter. Because use conditions and applicable laws may differ from one location to another and may change with time, Customer is responsible for determining whether products and the information in this document are appropriate for Customer's use. Scinor assumes no obligation or liability for the information in this document if applied data come out deviations based on the mentioned above.